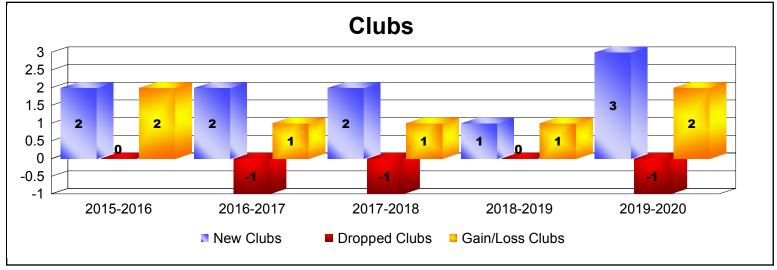
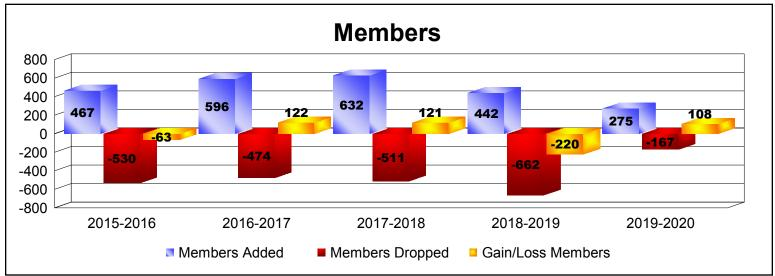
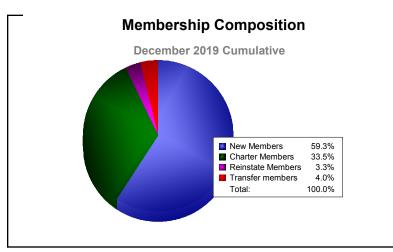
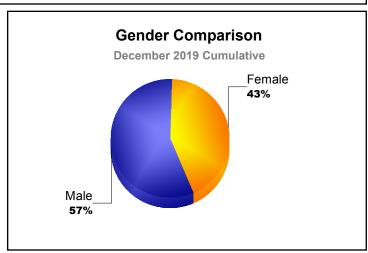
District 300A1 As of December 2019 Cumulative

Year	New Clubs	Dropped Clubs	Gain/ Loss Clubs	New Members	Charter Members	Reinstate Members	Transfer Members	Total Member Added	Total Members Dropped	Gain/ Loss Members
2015-2016	2	0	2	299	62	98	8	467	-530	-63
2016-2017	2	-1	1	418	69	96	13	596	-474	122
2017-2018	2	-1	1	475	79	63	15	632	-511	121
2018-2019	1	0	1	303	34	89	16	442	-662	-220
2019-2020	3	-1	2	163	92	9	11	275	-167	108
Average	2	-1	1	332	67	71	13	482	-469	14









MBR0065 Page 1 of 1 1/6/2020 4:32:55AM